# **Towards Single-Molecule Probing**

## **USING GOLD ELECTROPLATING TO CLOSE THE GAP ON THE MYSTERY OF MOLECULES**

R. VanGundy, A. Umeno, K. Hirakawa Institute for Industrial Science, University of Tokyo, Tokyo, Japan

#### Why Probe Molecules?

Chemistry has traditionally been a bulk science. What will happen when you dissolve a few grams of some powdered solid in with a few liters of some liquid? The predictable outcomes are based on stoichiometric proportions and statistics involving many millions of molecules.

As the design of new technologies shrinks to the nanoscale, the bulk chemistry of millions of molecules must scale down to a chemistry of single molecules. This new precision in design should not just take place in laboratories using expensive equipment and dangerous chemicals, but should be done using simple and safe procedures which can be readily used by many types of laboratories on any budget.

The benefits of simple single-molecule probing could be seen in all fields converging on the nano-scale. New areas of study could include:

· Molecular scale circuitry and molecular computing

· Photovoltaic properties of organic molecules for advanced solar energy devices

· Chemical sensing for harmful biological agents

If a cheap and safe method for molecular probing is found, new avenues for "homebrew" nanotechnology could open up, bringing high-tech development to the casual garagebased technologist or hobbyist.

#### Gold Electroplating Could Lead The Way

Research being done at the University of Tokyo shows promising development towards molecular probing using a simple electroplating process. Electroplating has typically been done using strong acids and other dangerous chemicals such as certain organometallics. It has been shown that successful electroplating can be performed using iodine tincture, a safe and commercially available medical fluid normally used as a disinfectant. By slowly electroplating gold on to closely spaced probes, the spacing between the probes approaches distances on the scale of single molecules.



#### Approaching the Nanoscale

patterned on to the surface.

surface of the wafer.

A layer of resist is applied to a wafer of Gallium Arsenide. Using photolithography and electron beam lithography, two small electrodes are Electrons are accelerated in to a crucible containing a gold ingot in a process known as electron beam evaporation. The gold is deposited over the

The layer of resist is dissolved in acetone, leaving only two small gold electrodes with spacing near 100nm. This is small, but is still a few orders of magnitude larger than small single molecules.

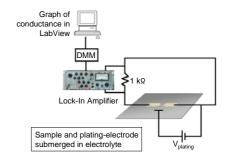
### Closing the Gap on Molecules

An electrolyte is prepared by dissolving a thin sheet of pure gold in to a dilute iodine tincture (ethanol, water, KI, I<sub>2</sub>).

Pure ascorbic acid (vitamin C) is added to the solution, turning it from a deep brown to transparent.

Earlier, it was thought that the Vitamin C was only useful for the clarification of the electrolyte for visualization purposes. Further studies have shown that, without vitamin C. electrically-stimulated

crystal growth occurs on the surface of the electrodes. The mechanism of the vitamin C reaction is not known at this time, nor is the composition of the crystals.



By setting V<sub>plating</sub> to a **DC positive voltage**, electroplating of gold begins. The lock-in amplifier sends a low amplitude, 13 Hz AC signal through the gold electrodes.

During the plating process, the 13 Hz AC signal is monitored by the lock-in amplifier. The output from the amplifier is a DC signal whose magnitude corresponds to the original low amplitude 13 Hz signal. A DMM unit sends the magnitude information to a custom designed LabView application. In LabView, a live graph displays the conductance between the gold electrodes.

### What does Conductance Tell Us?

As gold is deposited on to the electrodes, the gap size slowly decreases. As the gap decreases, the chance of an electron jumping from one electrode to the other increases. Eventually, the two electrodes come within a single atom of one-another, dold corresponding to a rapid increase in conductance (fig. 1).

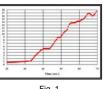
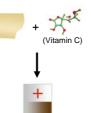


Fig. 1

By studying the behavior of the conductance curves, more is learned about the nature of the electrode contacts when the spacing distance approaches a single gold atom. It is hypothesized that the plateaus seen in Fig. 1 correspond to the transport of single electrons through quantum-point contacts. This effect is known as quantum conductance.

Future works include the optimization of the electrolyte solution and better designs for the gold electrodes. The goal is to develop a consistent process by which the electroplating of gold on to the electrodes is stopped at the moment gap size is on a molecular scale. Specially prepared molecules can then be introduced, allowing for the probing of molecular behavior during the transfer of single electrons.

This poster prepared by Ryan VanGundy, a North Carolina State University undergraduate in the mical Engineering department. Research performed during the Rice University NanoJapan program at Tokyo University during Summer 2006. The NanoJapan program is sponsored by a grant from the National Science Foundation.



(Iodine Tincture)